



DAV POLICE PUBLIC SCHOOL, PANCHKULA



Note: Kindly Use 3 in one notebook for the practice:

English - * Do practice of capital letters daily. (A-Z) [5 pages]

* Do practice of small letters a-Z.

- * Do the reading and writing practice of 'a' vowel sound words.
- Hindi * Do practice of FOR 3T-31: 100 in notebook
 - * Do practice of त्यांन क- ज्ञ तक in notebook
 - * Read, write and revise दो असर बाबद in notebook
- Maths: * Revise, write and Learn Forward counting 1-100.
 - * Learn, write and revise Backward counting 20-0.
 - * Revise and practice what comes after, between, before in notebook.
 - * Make a beautiful chart on shapes [star, cuboid, cube, Circle, triangle, square and diamond]
- EVS: * Make a beautiful chart on Healthy Vs Junk food.
 - * Make a beautiful model on thermocol on wild, domestic and farm animals.
 - * Do the given worksheets and revise all the topics done till date.
- Drawing: Do pages 3 to 16 in Book: Fun with colours.
- Activities: • Make different shapes with leaves on A4 Size sheet.
- (Mardatory) · Learn few lines on the importance of trees and plants for show and Tell. (Kindly make propalong with lines)



DAV POLICE PUBLIC SCHOOL, PANCHKULA




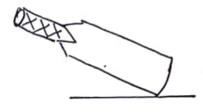
SUB: English

WORKSHEET-1

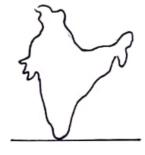
Identify the pictures and write their names:




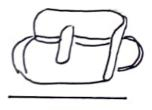










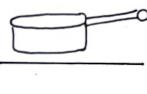



















DAV POLICE PUBLIC SCHOOL, PANCHKULA

WORKSHEET-3

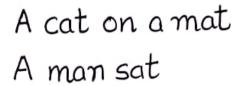


SUB: English


See the picture and circle the correct phrase:











A tag on a bat A lad sat




The rat ran.


A fat man.

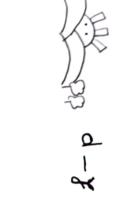


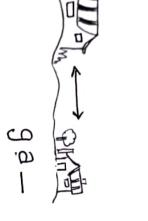




Letters :-

















なな

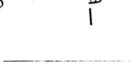
D D











am

































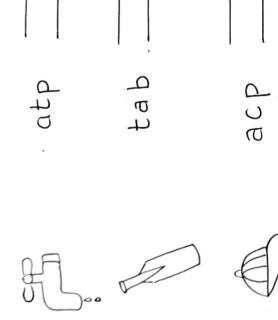


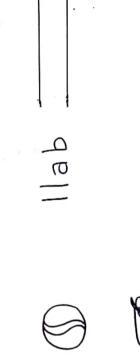
PANCH	
, PA	
00	•
SCH	A 1 1 10 10 10 10 10 10 10 10 10 10 10 10
CIC	1
PUB	3
<u>UE</u>	
POL	
A S	
DAV POLICE PUBLIC SCHOOL, PAN	

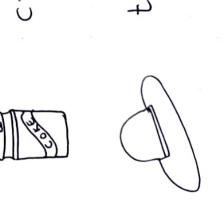
SUB: English

IJ Y		-, 8.
WORKSHEET-6	ACII AL	Rearrange the letters and write the names:
	,	\mathcal{L}










SUB: HINDI



चित्र देखकर पहला अबर लिखो:-





DAV POLICE PUBLIC SCHOOL, PANCHKULA WORKSHEET-8



SUB: HINDI

चित्र पहचान कर सही अह्मर पर घेरा लगाओ।




ह

あ



中





स

 π







क

चित्र पहचान कर सही बाब्द 31 ल्य [] Ħ (बो अहार शब्द) THE PERSON NAMED IN


SUB: HIND

CLICE FUBLIC SCHOOL, PANCHKULA

WORKSHEET-9

n

SUB: बाह्य पढ़कर सही चित्र के साग्न मिलाइए। HINDI PUBLIC SCHOOL, PANCHKULA अ 出 रेक्षत 힘 S T T ईख पश 9 4 4 एक (दो अस्थ शब्द)





समान	ध्वनि	वाले	श्राहतों	TI3	चीन्य -	ः प्रज्ञादि
				46	2110110	191125

हिल

HM.

जल

जग

म्ब

5,8

यह

421

वाक

लय

ज्य

गई

मई

अब

चेख

मख

रख

चल

वन

पर

मन

झाट

पढ़

ਹੋ ਹੋ

हट

जल

ਟੋਜ

<u>ਫ਼ੌ</u>ਲੀ



SUB: HIND

DAV POLICE PUBLIC SCHOOL, PANCHKULA
WORKSHEE T- 12

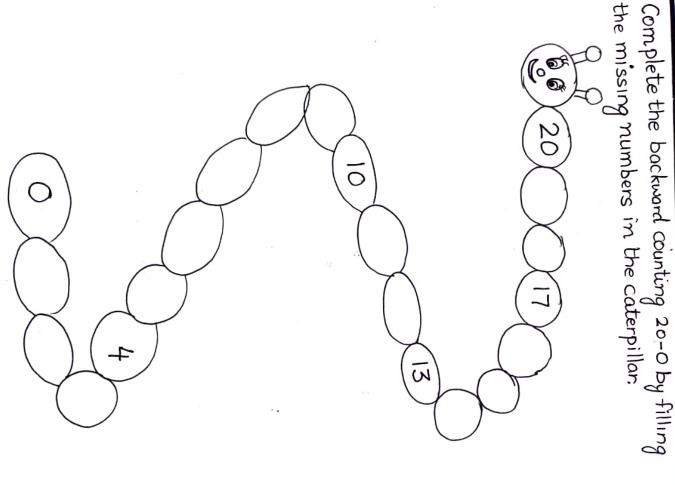
नीचे दी गई वर्ग पहेली से द दिए गए स्थान पर लिखिए: से दो अहार वाले दस डाब्द निकालकर 工作

		18		
ф	81	41	(Cri	
उर्	버	প্র	Ц	
വ	N	되	되	
ळा	ᆀ	व्य	उर्	



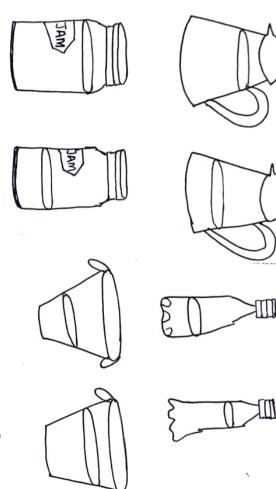
SUB: MATHS DAV POLICE PUBLIC SCHOOL, PANCHKULA

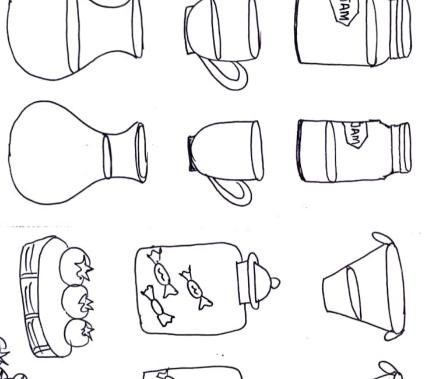
20-0 by filling

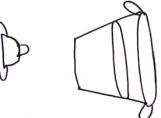




SUB:Maths Encircle the DAV POLICE PUBLIC SCHOOL, PANCHKULA Ones which have less quantity WORKSHEET-

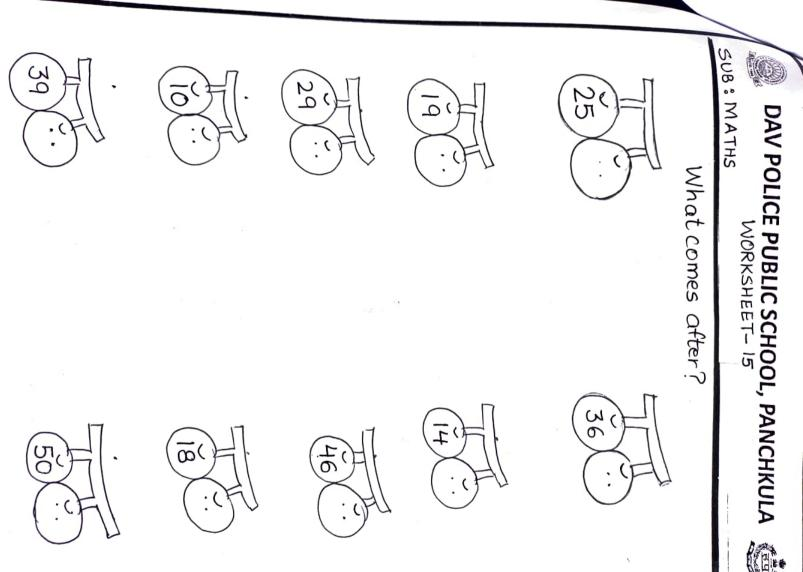













DAV POLICE PUBLIC SCHOOL, PANCHKULA WORKSHEET- 16

SUB: MATHS



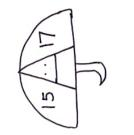
What comes between?

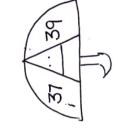




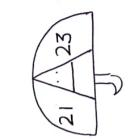
 ∞

‰ ~

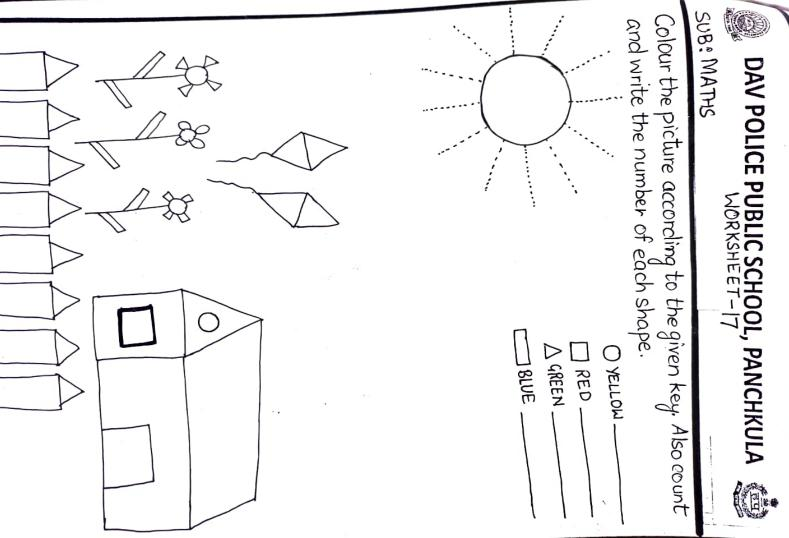





3




34








Colour your favourite fruits:














SUB: EVS WORKSHEET- 20

DAV POLICE PUBLIC SCHOOL, PANCHKULA

and colour them.











WORKSHEET- 21, PANCHKULA SUB: EVS Paste cereals and pulses in the given house: ů ☆ 0