







Class-I Summer Holidays H.W (2023-29

English:

· Revise all the work done till now.

· Do one page of handwriting daily

· Make a colourful flashcards of sounds ee, oo, 11, ch, sh, th

ck, ng, wh, ss sound words

*Art Integration Project [Mandatory for all]

Make a colourful project of English related to food, dresses and festival of Manipur.

Hindi:

• हर रोज़ एक सुलेख लिखें।

• करवारु गर कार्य का अभ्यास करें।

• हरियाना व मानिप्र के पशुओं के चित्रों का एक कीलॉम बनाए।

• दीं गई तकि शीट की अपनी कॉपी में चिपकाए।

Maths:

·Write numbers 1-50 under To. Number names 1-20 (3 times in maths N.B.

· Learn tables 1 to 5 and write.

Activity:

· Draw and colour the pictures one from mentioned below Comparisons on A4size sheet.

Tall & short, More & Less, Thick & Thin, Same quantity &

Same length.

· Make flash cards of the following. Roll-no. 1 to 5 - numbers and number names 1 to 20

Roll. no. 6 to 10 - Model of solid shapes Roll-no.11 to 15-Model of clock.





Roll no - 16 - 20 - Make a collage of fake currency notes. Roll no-21 -25 - Make number cards 1+010 with pictures Roll no-26-30. Make number cards 11 to 20 with pictures Roll no - 31+033 - Flash cards of shapes .

- · Practice and learn the new words of Ls-1 to 4 and spellings and names of various body parts.
- · Read 15-1 to 4 everyday.
- · Learn book exercise and QIA of 15-1+04.

Activity:

· Paste the pictures of good habits on Ausheet.

· Make a small family album . Keep one page for each family members paste their picture and write three Sentences about them Decorate the Cover of the album

Hrt Integration of EVS and maths: -

Write the names of animals of Manipur and draw them with the help of geometric shapes.

Computer :

- · Draw or paste pictures of monitor, CPU, Keyboard, mouse and Colour it.
- · Write the name of the five people who uses computer.
- · Write any five places where computers are used.

Art and Graft:

· Draw object drawings page no- 11, to 15 with oil pastels in drawing file.





SUB: English

WORKSHEET-1

See the picture and select a word from the help box that names the picture:

Seed

Sweet heel

bee

tree wheel green peel jeep teeth


























SUB: English	WORKSHEE-2	OL, PANCH	KULA 🥥
1. Complete the se	entoness	(-2201
Company Company	horn	ting ee soun	d words:-
and it	ee Wheels	cake)	
(10	ake table	teeth }	
E	Vase seed	tree /	
	177		
	<u></u>		
1. The is g	reen.		
2. The car has fo			
3 Thegives	us honey.		
4. The mango has of 5. I bite with my	a big ——·		
2. Write the rhyming	g words for the fo	llowing:-	
a) meet			
(b) peel —			
c) deep			
d) Seed			
(e) tree			

/ //33	
	DAV POLICE PUBLIC SCHOOL, PANCHKULA WORKSHEET-3 In this word maze:
	J. Find Out WORKSHEET WORKSHEET
	in H out atleast a
	this word maze: "I's ound word
150	that are hidden
	APE
10	FULDHT
	C
	MIGINAA
	The second of th
	Now fill in the blanks with the al
	1. To the blanks with the
	Well is
	2. The is on the bed. 3. Milli is
	Oir
4	" The house is on the
3	o. The boys the has
	2. Name the picture and make a sentence with the same
	Word.
	2.
	~ (())



DAV POLICE PUBLIC SCHOOL, PANCHKULA Worksheet-4



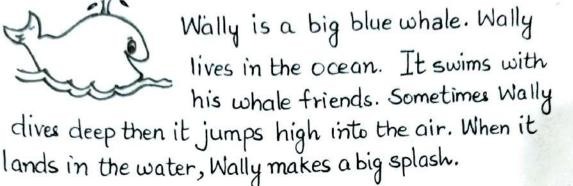
SI	UB: ENGLISH	CLASS.	
	Punctuate the following sentences using full stop and question mark.	capital	letters,
(a)	where do you live		
(b)	my sister is a dancer		
(C)	her birthday is in january		
(d)	ravi is a smart boy		
	my best friend is moving to chennai		
2.	Fill in the blanks with 'This' or 'That':-	رس	
(a)	is a tree.	ت کہوہ	
(b)	is a jug.	^	
(د)	is a kite	V	
(d)	is a ball.	A_{3}	
(e)	is a bird.	m	





SUB: ENGLISH

(Reading Comprehension) Wally the Whole



Read the story and then answer the following questions:-

- 1. What kind of animal is Wally?
- 2. What is the colour of Wally?
- 3. Whom does Wally swim with?
- 4. What does Wally do after it dives deep?
- 5. What happens when Wally lands in the water?
- 6. Where closs Wally live?

DAV POLICE PUBLIC SCHOOL PANCHKULA WORKSHEET-6

ह.प

CLASS _____

SUB: HINDI

NA	ME:		_	
Y27-(1) चित्र	देखकर	जीम	লিখী
ক))		
3a)	A SO			
41)	PHD PHD			
ઘ)	8			
₹.))		
- य)				





WORKSHEEF-7

प्रश्न-(2)	चित्र	देखकर	वीक्य	克	कीजिए
Early			Z.	آساً	लाई ।

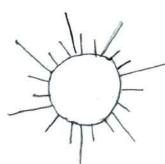
दाना लाई।



दीवार पर ____ जलाया।



_ मत प्कड़।



निकल आया।



इधार रख।





WORKSHEET-8

प्रश्न-(3) खाली स्थान भरें। -
(क) भाजर का गरम — खागा।
(२व) जाकर पाठ पढ़।
(ग) रविवार का आया।
(घ) अखिल इलिया भरकर लाया।
(ड) गीता में दीवार पर सजाया।
प्रति । अही या गलत का निशान लमाए [v][X]
(क) दीपावली पर रावण का पुतला जलात है। [(ख) चिड़िया दाना खाकर उड़ गाई।
(वा) छवि कार मैं वाजार गई। (धा) चिहिया तिनका पकड़ लाई।
प्रश्न (5) पांच शरीर के अंग्री के नाम लिखें : ~
(ক)





WORKSHEET-9

प्रज-(६) आ, इ,व ई मार्ग के शहतें की दूंद कर निर्धे

काजल किताव चिडिया टीवार जभीन आसमान

311

5

f

प्रेम (न) अल्डों की सही कम में लगाकर लिखिए -: (क) काला आकाश बढिल छाथा पर

- ख) दीपक सजाया पर दीवार
- श्वाकर उड़ चिड़िया दाना गरी (II)